









These drawings are conceptual only and are for the convenience of reference. They should not be relied upon as representations, express or implied, of the final detail of the residences. Units shown are examples of unit types and may not depict actual units. Stated square footages are ranges for a particular unit type and are measured to the exterior bundaries of the exterior walls and the centerine of interior demising walls and in fact vary from the area that would be determined by using the description and definition of the units of tork in the declaration (which generally only includes the interior is units and the centerine of units of tork in the declaration (which generally only includes the interior is unalls and extinctural components). Note that measurements of rooms set forth on this floorplan are generally taken at the greatest points of each given room (as if the room were a perfect rectangle), without regards for any cutouts. Accordingly, the area of the actual room will typically be smaller than the product obtained by multiplying the stated length times width. All dimensions are approximate and may vary with actual construction, and all floor plans and development plans are subject to change.



HAZELTON SB)









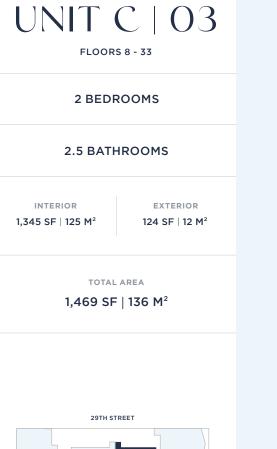


These drawings are conceptual only and are for the convenience of reference. They should not be relied upon as representations, express or implied, of the final detail of the residences. Units shown are examples of unit types and may not depict actual units. Stated square footages are ranges for a particular unit type and are measured to the exterior boundaries of the exterior walls and the centerline of interior demising walls and in fact vary from the area that would be determined by using the description and definition of the unit set forth in the declaration (which generally only includes the interior airspace between the perimeter walls and excludes interior structural components). Note that measurements of rooms set forth on this floorplan are generally taken at the greatest points of each given room (as if the room were a perfect rectangle), without regards for any cutous. Accordingly, the area of the actual room will typically be smaller than the product obtained by multiplying the stated length times width. All dimensions are approximate and may vary with actual construction, and all floor plans and development plans are subject to change.



HAZELTON CAPITAL GROUP







BISCAYNE BAY



These drawings are conceptual only and are for the convenience of reference. They should not be relied upon as representations, express or implied, of the final detail of the residences. Units shown are examples of unit types and may not depict actual units. Stated square footages are ranges for a particular unit type and are measured to the exterior boundaries of the exterior walls and the centerline of interior demising walls and in fact vary from the area that would be determined by using the description and definition of the unit set forth in the declaration (which generally only includes the interior arispace between the perimeter walls and excludes interior structural components). Note that measurements of rooms set forth on this floorpian are generally taken at the greatest points of each given room (as if the room were a perfect rectangle), without regards for any cutouts. Accordingly, the area of the actual room will typically be smaller than the product obtained by multiplying the stated length times width. All dimensions are approximate and may vary with actual construction, and all floor plans and development plans are subject to change.





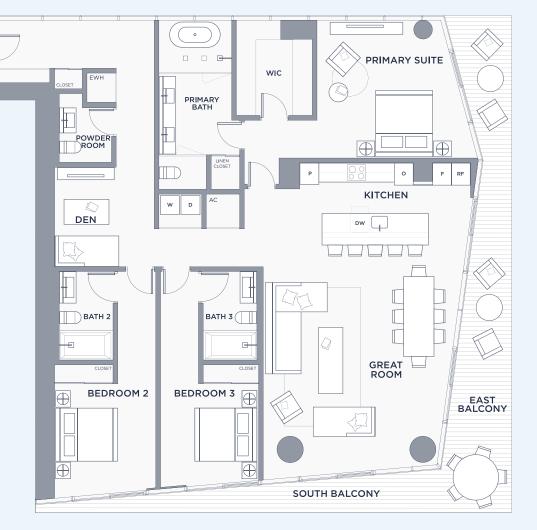
EXTERIOR

396 SF | 37 M²

INTERIOR 2,263 SF | 210 M²

TOTAL AREA

2,659 SF | 247 M²



29TH STREET



BISCAYNE BAY





These drawings are conceptual only and are for the convenience of reference. They should not be relied upon as representations, express or implied, of the final detail of the residences. Units shown are examples of unit types and may not depict actual units. Stated square footages are ranges for a particular unit type and are measured to the exterior values and the centerline of interior demising walls and in fact vary from the area that would be determined by using the description and definition of the units of the interior walls and the cited interior values interior. Note that measurements of forms are thorped in the general value of the output types and are generally only includes the interior valls and exist interior values interior structural components). Note that measurements of rooms set forthon on this foorplan are generally by includes the interior valls and exist interior. Note that measurements of rooms set forthon on this foorplan are generally taken at the greatest points of each given room (as if the room were a perfect rectangle), without regards for any cutouts. Accordingly, the area of the actual room will typically be smaller than the product obtained by multiplying the stated length times width. All dimensions are approximate and may vary with actual compresent values and exist in the observation of the development plans are subject to change.

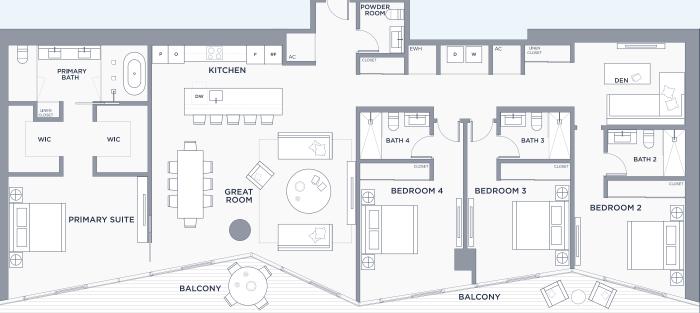




29TH STREET



BISCAYNE BAY







These drawings are conceptual only and are for the convenience of reference. They should not be relied upon as representations, express or implied, of the final detail of the residences. Units shown are examples of unit types and may not depict actual units. Stated square footages are ranges for a particular unit type and are measured to the exterior boundaries of the exterior walls and the centerline of interior demising walls and in fact vary from the area that would be determined by using the description and definition of the units of the exterior walls and the centerline of interior demising walls and in fact vary from the area that would be determined by using the description and definition of the units of the truth of the detail of the residences. Units at forth and the forth on this footplan are generally can includes the interior valls and exclusion interior domising walls and will be the stretior walls and exclusion and definition of the units of forth actual components). Note that measurements of rooms set forth on this footplan are generally taken at the greatest points of each given room (as if the room were a perfect rectangle), without regards for any cutouts. Accordingly, the area of the actual room will typically be smaller than the product obtained by multiplying the stated length times width. All dimensions are approximate and may vary with actual component to the actual room will typically be smaller than the product obtained by multiplying the stated length times width. All dimensions are approximate and may vary with actual component to change.